LFX NEON SERIES



LFX-O-14W-CTXX-2835-Z5-180-24V-CV-1010-90-1-OC-N-W-T-L-N-5M









YYZ LFX Neon series is designed to provide a very bright, crisp consistent and homogenized illumination that will accentuate any building, structure, or artistic flourish. Using high brightness surface mounted LEDs, behind a first class eco-friendly UV-resistant PVC encapsulated flexible chamber material, the LFX Neon will provide your project with bright, consistent traces of light in shades of White, single colors. The fixture consists of uniform and even lighting with no Led hotspot. LFX Neon has a transverse minimum radius of 60mm. Easy to be installed, can be cut and re connected with IP67 protected connector. The product is supplied in 5m standard rolls-or custom as needed. Connectors at both ends offer ease of installation. Operating at 24V, the LFX Neon features on-board constant-current drive topology, which ensures consistent brightness along the entire run, precise drive current, and long life expectancy. Dimming is achieved with YYZ's dimming compatible power supplies.



FEATURES

LIGHT SOURCE 2835 Led LED QUANTITY 180Leds/m

FINISH PVC encapsulated flexible chamber material

WORKING VOLTAGE DC 24V
RATED POWER 14W/m
RADIANCE ANGLE 120°
LAMP LIFE 50000 hrs

MOUNTING Mounting clip / chanel
CONNECTION Outdoor rated connections

 $\begin{array}{lll} \text{CUTTING INCREMENTS} & 33\text{mm (1Unit)} \\ \\ \text{DIMENSIONS} & 10\text{mm(W)} \times 10\text{mm(H)} \\ \\ \text{OPERATION TEMP} & -20^{\circ}\text{ C} & -+45^{\circ}\text{ C} \\ \\ \text{STORAGE TEMP} & -20^{\circ}\text{ C} & -+60^{\circ}\text{ C} \\ \end{array}$

CONTINUOUS LENGTH 5mtr

ELECTRICAL DATA


POWER CONSUMPTION 14W/m SUPPLY VOLTAGE DC 24 V

COLORS 2700K, 3000K, 4000K, 6000K,

CRI 90 LUMEN 75lm/W

COLOR TEMPERATURE DATA

	Lumens/mtr
T 27)	1050
T 30)	1100
T 40)	1160
T 60)	1215
	T 30)









LFX NEON SERIES

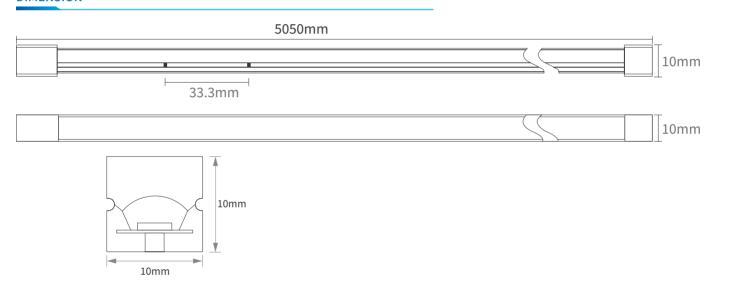


LFX-O-14W-CTXX-2835-Z5-180-24V-CV-1010-90-1-OC-N-W-T-L-N-5M

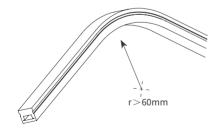
ORDERING LOGIC

PRODUCT SERIES	TYPE	POWER	COLOR TEMPERATURE	LED TYPE	BIN	NO. OF LED	VOLTAGE	CIRCUIT	WIDTH	CRI	NO OF LED ROWS	CONNECTION	
LFX	O - Outdoor (IP67)	14 - 14W	(CT27) 2700K (CT30) 3000K (CT40) 4000K (CT60) 6000K	2835	Z5	180 - 180 LEDs/mtr	24-24V	CV-Constant voltage	1010-10x10mm 90 - 90		1	OC - Outdoor Connector	
								MODEL	CONTROL	LIGHT EMITTING DIRECTION	LED POWER	РСВ	LENGTH PER REEL
								N - Neon	W - White	T - Top (Vertical bendable)	L - Low	N - N	5M - 5mtr
Sample	e: LFX-O-14-	CT27-2835-Z5	5-180-24-CV-1010	-90-1-OC-N-	W-T-L-N	N-5M							

DIMENSION



BENDING DETAILS



ACCESSORIES

